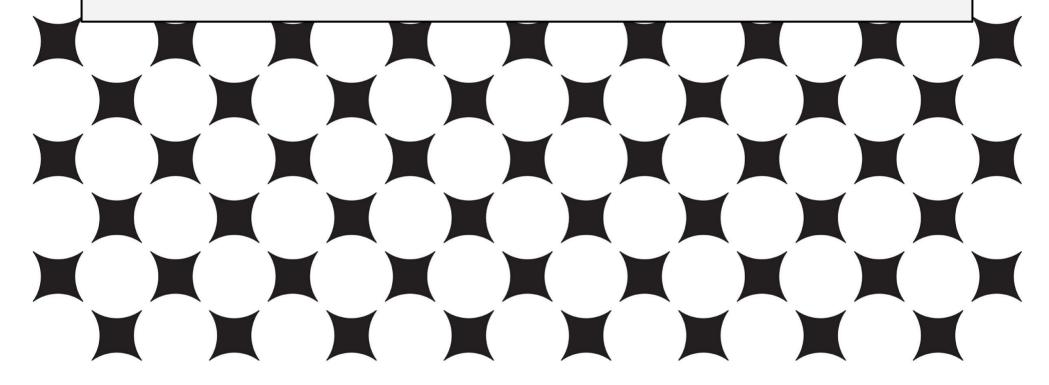


Note: This document is a translation of a part of the original Japanese version and provided for reference purposes only. In the event of any discrepancy between the Japanese original and this English translation, the Japanese original shall prevail.



FY2019 Full Year Consolidated Financial Results

November 2019 HENNGE K.K.



Table of contents

- 1. FY09/2019 Consolidated Financial Results
- 2. Growth Strategy
- 3. FY09/2020 Full-year Forecasts
- 4. Corporate Overview
- 5. Appendix



FY09/2019

(from Oct 2018 to Sept 2019)

Consolidated Financial Results

Overview of consolidated financial results

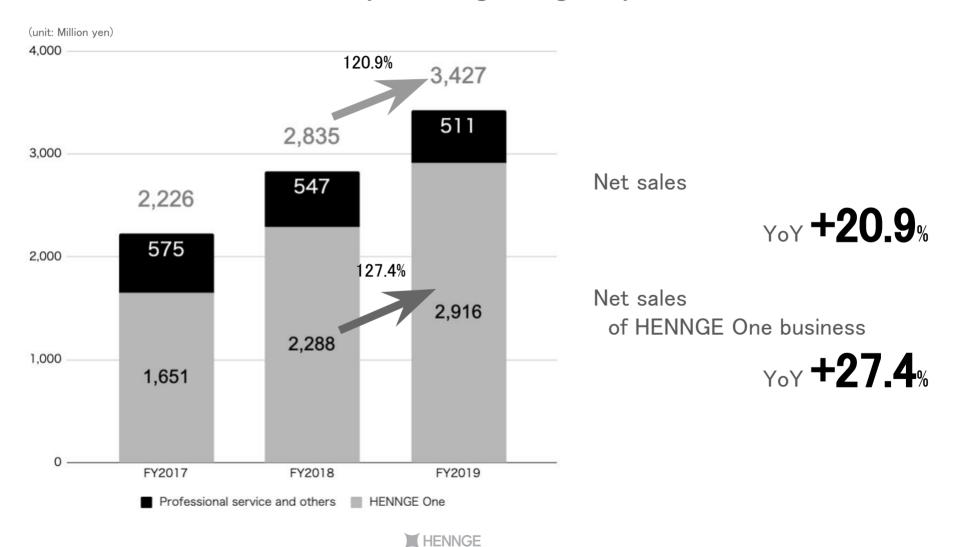
(unit: Million yen)	FY2018 Results	FY2019 Results	YoY	YoY (%)	FY2019 Forecasts	progress (%)
Net sales	2,835	3,427	+592	+20.9%	3,375	101.5%
(HENNGE One)	2,288	2,916	+627	+27.4%	2,874	101.5%
(Professional service and others)	547	511	-36	-6.5%	501	102.0%
Total cost of sales	631	605	-25	-4.0%	689	87.8%
Gross profit	2,204	2,822	+617	+28.0%	2,686	105.1%
(Gross profit margin)	(77.8%)	(82.3%)		(+4.6pt)	(79.6%)	
Total selling, general and administrative expenses	2,002	2,635	+632	+31.6%	2,533	104.0%
Operating income	202	187	-15	-7.3%	153	122.4%
(Operating income margin)	(7.1%)	(5.5%)		(-1.7pt)	(4.5%)	
Ordinary income	219	178	-42	-19.0%	153	116.0%
Profit attributable to owners of parent	123	110	-13	-10.9%	87	126.3%
(Net income margin)	(4.4%)	(3.2%)		(-1.1pt)	(2.6%)	

- 1. Net sales rose by +20.9% YoY to 3.43 Billion yen. Net sales of HENNGE One rose by +27.4% YoY to 2.92 Billion yen.
- 2. Gross profit margin improved by **4.6pt** YoY to **82.3**%.
- 3. Profit attributable to owners of parent **decreased** by **15** Million yen to 0.11 Billion yen.



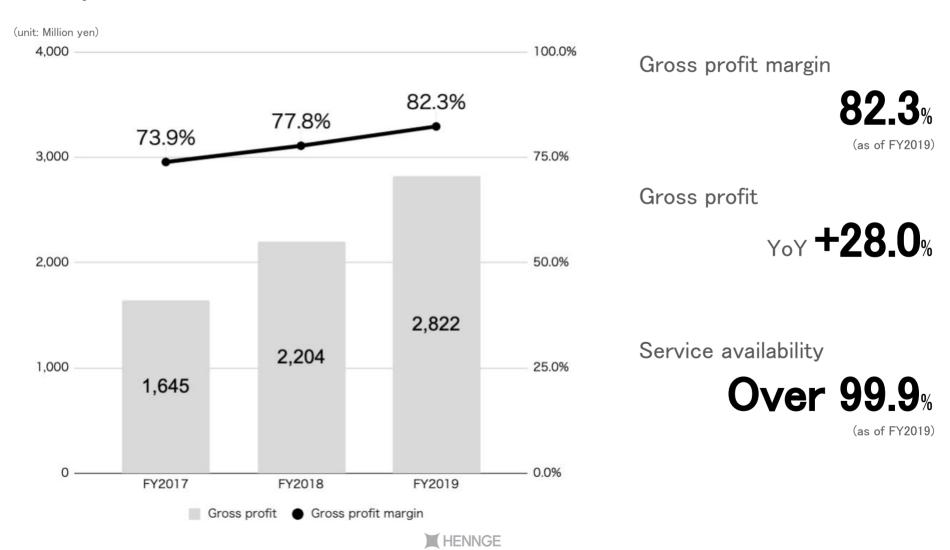
Net Sales

Net sales increased by +20.9% YoY to 3.43 Billion yen. Net sales of HENNGE One, which is our key driver of growth, grew by +27.4% YoY.



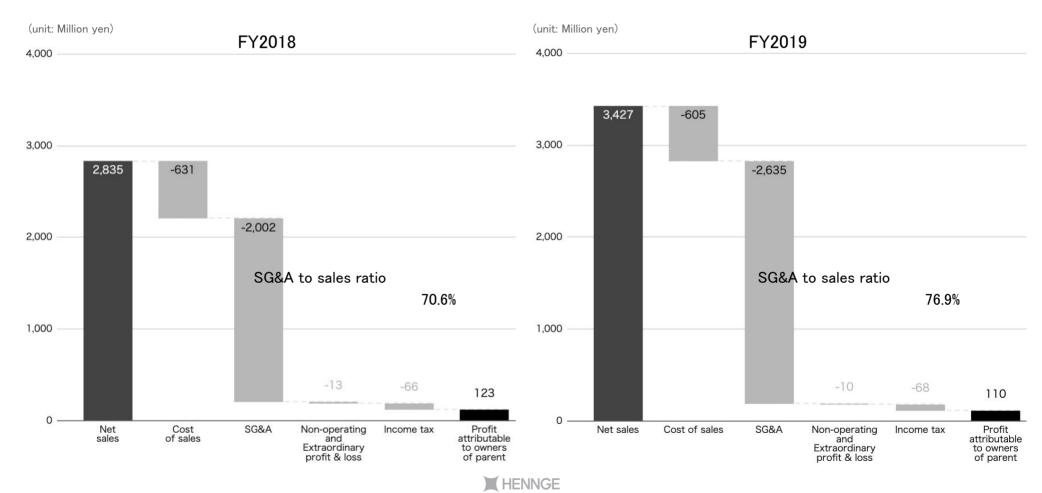
Gross profit and gross profit margin rate

Gross profit margin improved by 4.6pt YoY to 82.3% due to improvement in the HENNGE One foundation system.

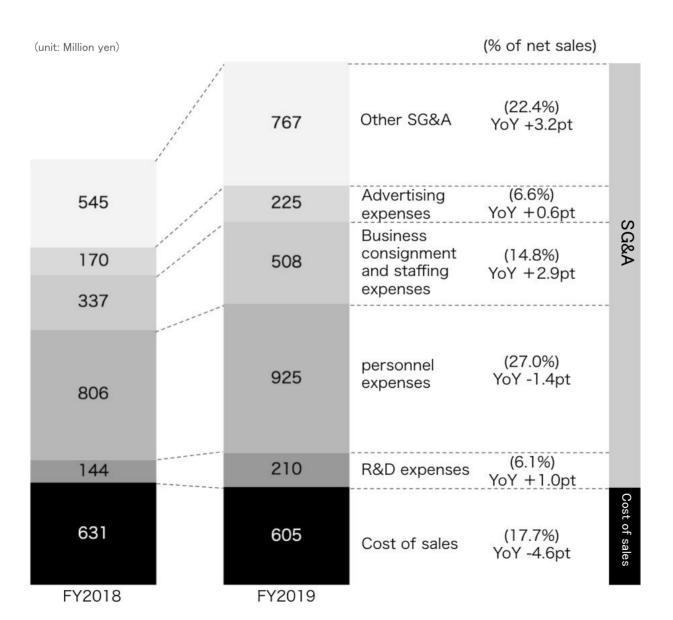


Profit attributable to owners of parent

From proactively investing into future growth, the SG&A to sales ratio increased by 6.2pt YoY to 76.9%. Profit attributable to owners of parent decreased by 15 Million yen to 0.11 Billion yen.



Structure of Operating expenses(Cost of sales + SG&A)



The other SG&A fee(especially Rent, supplies expenses, and depreciation) increased compared to the previous year due to Office expansion and IPO.

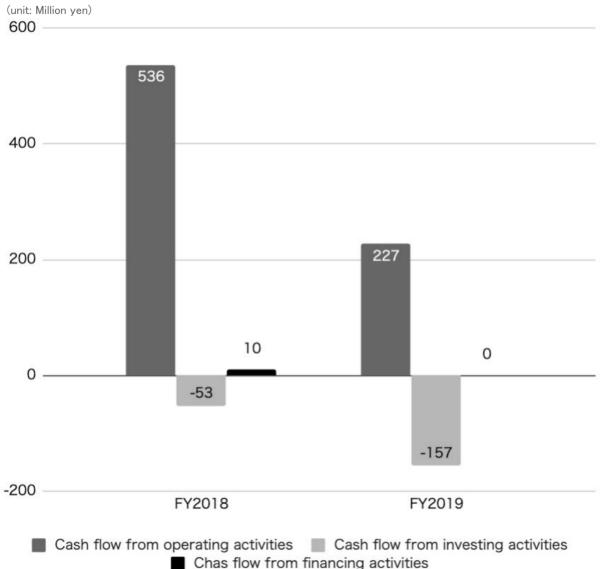
We changed our corporate name and hold branding and marketing activities.

As we had a difficult time with recruiting activities in FY2019, we secured human resources by using business consignment.

R&D expenses increased due to the development of new services.

From cost of sales ratio improving to 17.7%, we are able to proactively invest in customer acquisition costs.

Cash flow statement



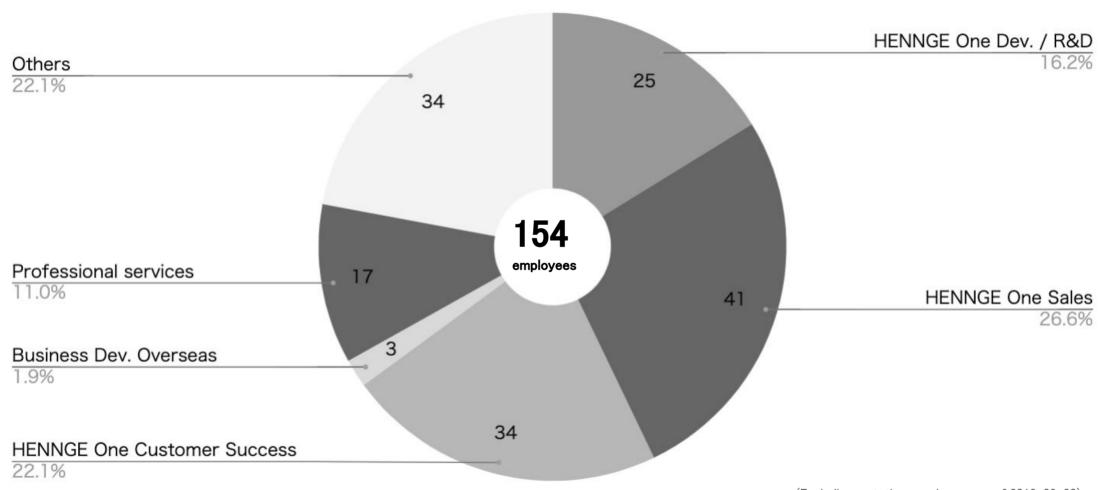
Temporary payments, for example, office expansion fees (security deposit, fixtures and equipment, and so on), IPO related fees, and the shift in salary payment dates.

0.42 Billion yen

The amount of increase compared to the previous year, for example, tax payment, some expenses increased due to IPO.

0.18 Billion yen

Breakdown of employees



Business highlights

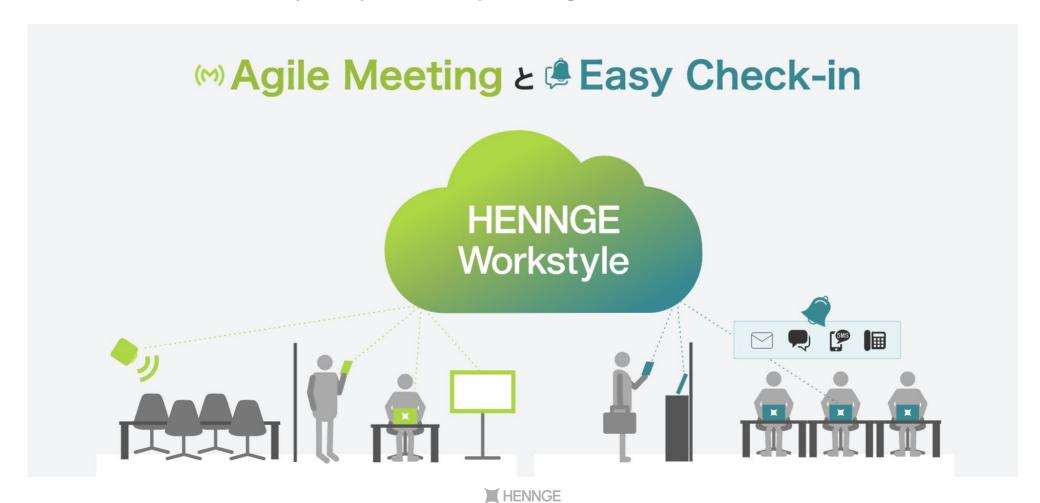
- Advertising and Events
 - Advertisements due to change of company name
 - Tokyo, Osaka, Nagoya
 - Event "HENNGE One Meetup!"
 - Held across 6 Japanese cities (Yokohama, Omiya, Shizuoka, Nagoya, Hiroshima, Fukuoka) and Taiwan.
 - Events with our partner in order to strengthen the relationship
 Held 33 times across 12 Japanese cities(Tokyo, Yokohama, Omiya, Gunma, Shizuoka,
 Nagoya, Osaka, Kobe, Shimane, Fukuoka, Kumamoto)
- New services
 - Release of "HENNGE Workstyle"
 - Release of "Chromo Education"
- Other
 - Change the plan of HENNGE One "HENNGE One Business"



New service

Release of HENNGE Workstyle (Feb, 2019)

Improve your workstyle through IoT and the Cloud



New service

Release of Chromo Education (April, 2019)

Improve communication and engagement between Local Governments and their residents, especially for kids.



New plan

Change the plan of HENNGE One (June, 2019)

HENNGE One Secure Access

月額 400 P

(税抜) 1ユーザー/月(年間契約)

プラン内容

HENNGE Access Control

HENNGE Secure Browser

HENNGE Device Certificate

- ※ デバイス証明書発行 (1ユーザー1枚まで)
- ※ 提供可能ライセンス数 200ライセンス〜

HENNGE One Standard

Office 365/G Suiteやその他SaaSとのSSO にメール誤送信対策を含めた標準プランで す

月額 500円

(税抜) 1ユーザー/月 (年間契約)

プラン内容

HENNGE Access Control

HENNGE Secure Browser

HENNGE Email Archive

HENNGE Email DLP

HENNGE Secure Transfer

- ※ デバイス証明書発行(有償オプション)
- ※ 提供可能ライセンス数 100ライセンス~

HENNGE One Business

Standardプランに端末制御に必要なデバイス証明書を追加したエンタープライズプランです。

750 F

(税抜) 1ユーザー/月(年間契約)

プラン内容

HENNGE Access Control

HENNGE Secure Browser

HENNGE Email Archive

HENNGE Email DLP

HENNGE Device Certificate

HENNGE Secure Transfer

- ※ デバイス証明書発行 (1ユーザー3枚まで)
- ※ 提供可能ライセンス数 100ライセンス~



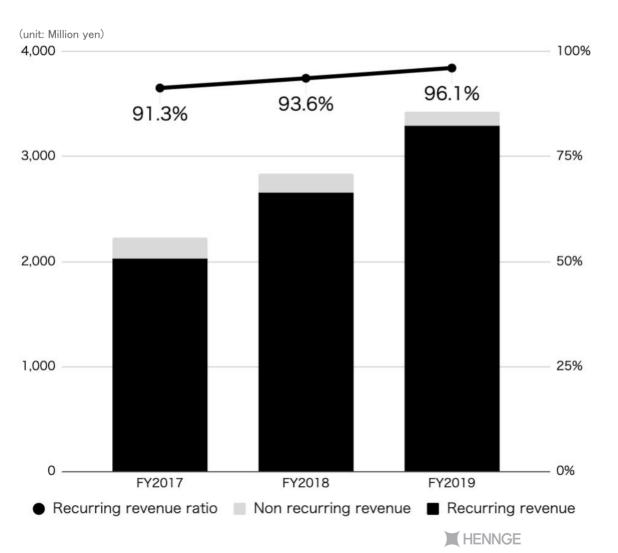
KPI Highlights

- Recurring revenue ratio grew 2.4pt YoY to 96.1%.
 We continue to achieve a strong and stable recurring revenue model.
- 2. Average monthly churn rate over the past 12 months for HENNGE One **improved** by **0.03pt**YoY to **0.12%**. This means that the theoretical average lifetime is over 69 years. It remains at a low level.
- 3. The number of user companies of HENNGE One increased by 21.4% YoY (+252 companies) to 1,428 companies. The number of users of HENNGE One increased by 22.0% YoY (+0.301 Million users) to 1.672 Million users. ARR of HENNGE One increased by 27.0% YoY (+0.69 Billion yen) to 3.24 Billion yen and has grown steadily.

Recurring revenue ratio

Recurring revenue ratio grew 2.4pt YoY to 96.1%.

We continue to achieve a strong and stable recurring revenue model.



Recurring revenue ratio

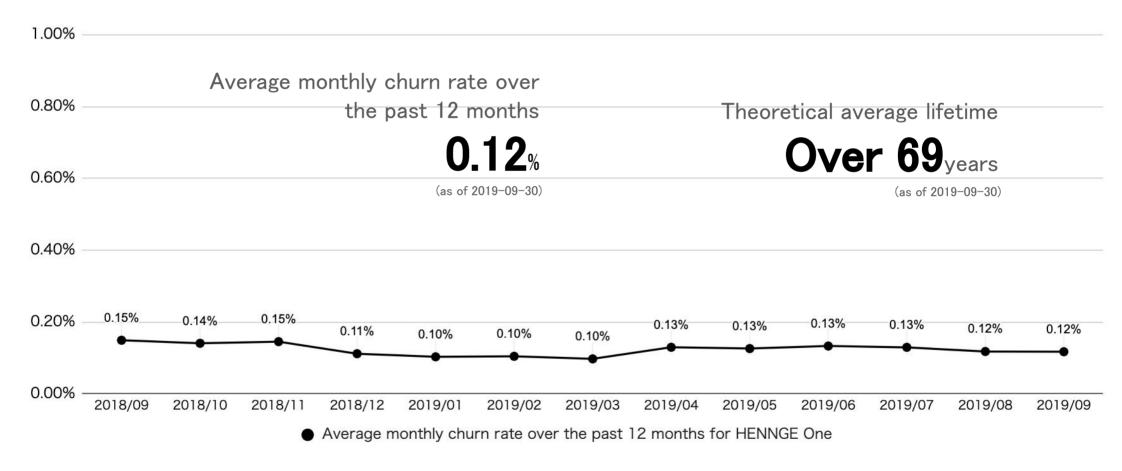
96.1%

(as of 2019-09-30)

HENNGE One: Churn rate

Average monthly churn rate over the past 12 months for HENNGE One improved by 0.03pt compared to the previous year and remains at a low level.

We continue to achieve a stable and sustainable growth model.



HENNGE One: other KPIs

of HENNGE One contracted companies

YoY + 21.4%

(as of 2019-09-30)

of HENNGE One contracted users

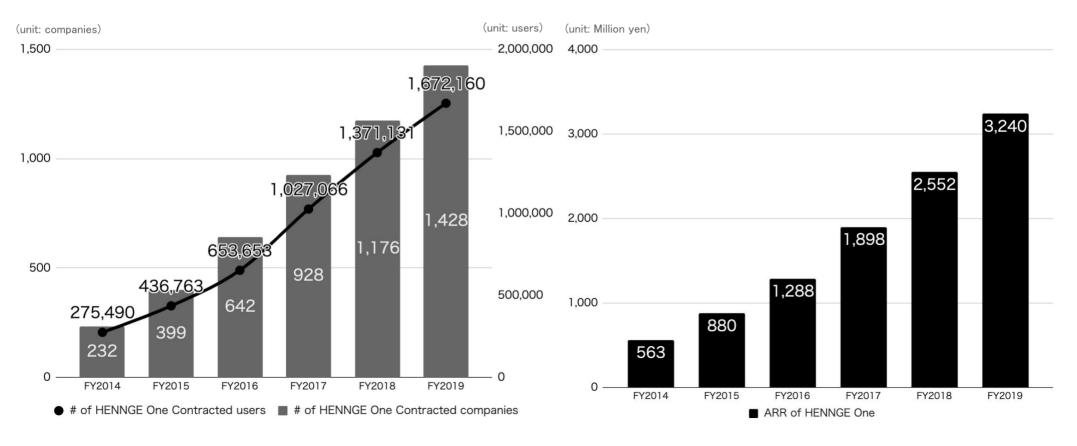
YoY + 22.0%

(as of 2019-09-30)

HENNGE One ARR

YoY+27.0%

(as of 2019-09-30)



Solid customer base

HENNGE One is used by 1,428 customers in various industries. (as of 2019-09-30)





















































Growth Strategy

maximize LTV

$LTV = ARR \times Y \times r$

Y = [Average contract duration in years]

r = [Gross profit rate]

$ARR = N \times n \times ARPU$

N = [# of contracted companies]

n = [Average # of contracted users per contracted company]

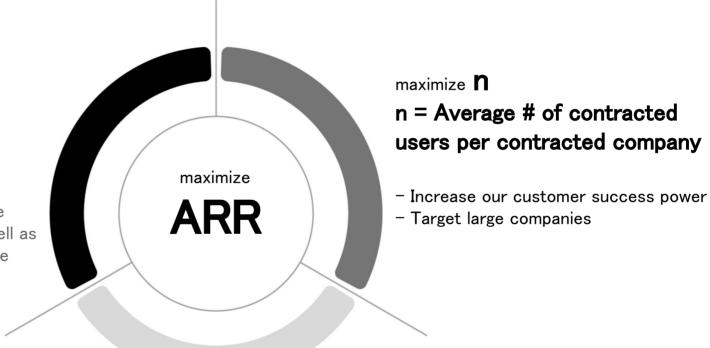
ARPU = [Average Revenue Per User]

maximize ARR

$ARR = N \times n \times ARPU$

maximize N N = # of Contracted companies

- Increase our sales force
- Expand our business within the Tokai/Kansai/Kyushu area as well as other overseas regions to get the first-mover advantage



maximize **ARPU**ARPU = Average Revenue Per User

 Develop new features/services and cross-sell to both new and existing customers



FY09/2020

(from Oct, 2019 to Sept, 2020)

Full-year Forecasts

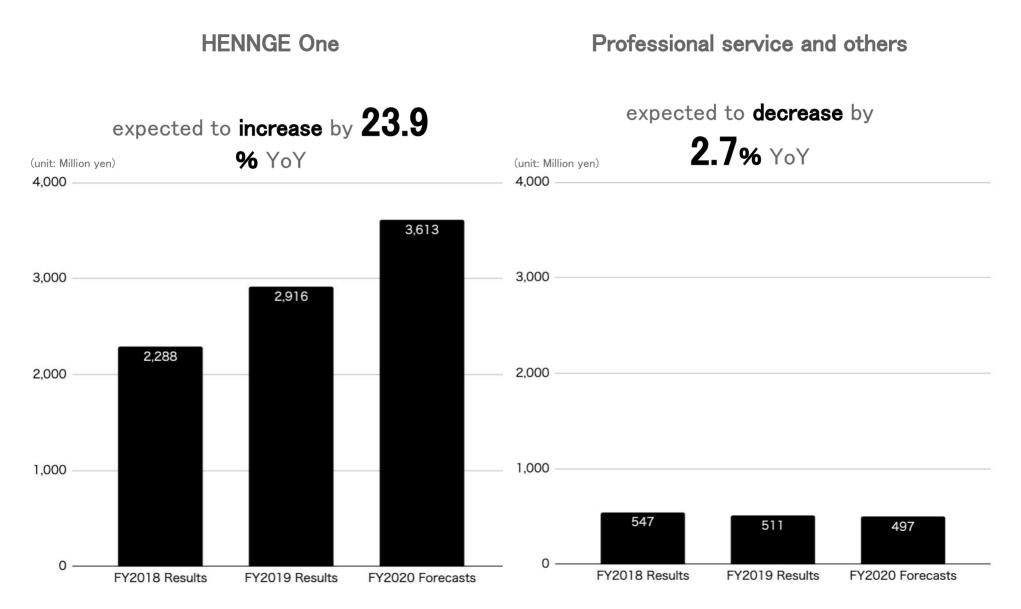
Overview of FY2020 full-year forecasts

(unit: Million yen)	FY2019 Results	FY2020 Forecasts	YoY	YoY (%)
Net sales	3,427	4,110	+684	+19.9%
(HENNGE One)	2,916	3,613	+697	+23.9%
(Professional service and others)	511	497	-14	-2.7%
Operating income	187	259	+72	+38.3%
(Operating income margin)	(5.5%)	(6.3%)		(+0.8pt)
Ordinary income	178	259	+82	+45.9%
Profit attributable to owners of parent	110	145	+35	+31.9%
(Net income margin)	(3.2%)	(3.5%)		(+0.3pt)

- 1. Net sales is expected to grow by 19.9% on a YoY basis.
- 2. Operating income is expected to increase by **38.3**% on a YoY basis. Additionally, Ordinary income and Profit attributable to owners of parent are expected to increase compared to the previous year.

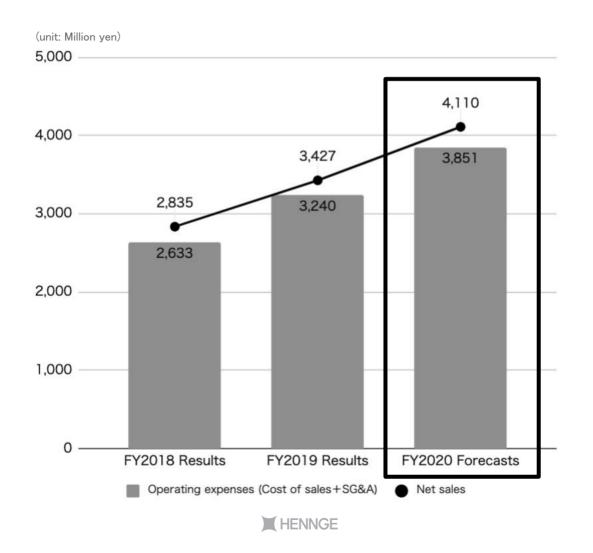


FY2020 forecasts of net sales by business



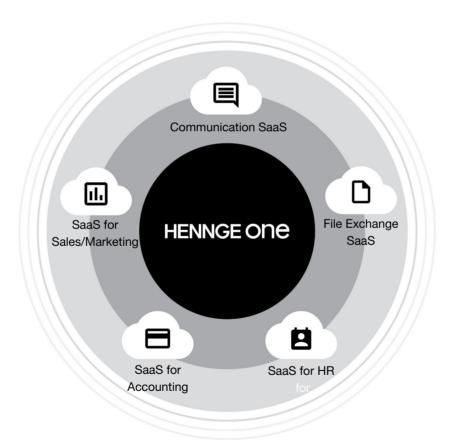
FY2020 forecasts of Operating expenses

In FH (especially during the 1Q) of FY2020, we plan to invest proactively in IPO related fees (we listed on Oct), recruiting, office expansion, holding the event "HENNGE Now!" and so on.



Our growth strategy on and after FY2021

Because HENNGE One is an IDaaS, we will grow together with the SaaS adoption in business.



Establish SaaS Platform



FY2020 Activities for PR and Advertisement

We will promote the adoption of SaaS within business to increase our future customer bases.



Formula to our growth strategy

Focus on increasing # of contracted companies in the short term, while aiming to increase ARPU in the medium to long term.

	A	RR				n					ARPU			
	ARR	YoY (%)	YoY	# of Contracted companies	YoY (%)	YoY		Average # of Contracted users Per Contracted company	YoY (%)	YoY		Average Revenue Per User	YoY (%)	YoY
	(Millions of yen)		(companies)		(users)					(yen)				
FY2014	563		=	= 232			×	1,187			×	2,042		
EV201E	880		-	399			×	1,095			×	2,015		
FY2015		+56.5%	+318		+72.0%	+167			-7.8%	-93			-1.3%	-27
FY2016	1,288		82	642			×	1,018			×	1,970		
112010		+46.3%	+407		+60.9%	+243			-7.0%	-76			-2.2%	-45
FY2017	1,898		=	928			×	1,107			×	1,848		
F12017	SHIX	+47.4%	+611		+44.5%	+286		~	+8.7%	+89			-6.2%	-122
FY2018	2,552		=	= 1,176			×	1,166			×	1,861		
1 12010		+34.4%	+653		+26.7%	+248			+5.3%	+59	i		+0.7%	+13
FY2019	3,240		=	= 1,428			×	1,171			×	1,938		
		+27.0%	+688		+21.4%	+252			+0.4%	+5			+4.1%	+76

Corporate Overview

Corporate profile

Company name: HENNGE K.K.

Executives:

Kazuhiro Ogura

Representative Director & Chief Executive Officer

Kazuaki Miyamoto

Representative Director & Executive Vice President

Yoshiki Nagatome

Director & Executive Vice President

Fumiaki Goto

Director

Koichi Tamura

Auditor

Akenobu Hayakawa

Auditor

Kunihiro Onai

Auditor

Founded on: 1996/11/05

of employees: 154

(Excluding part-time employees, as of 2019-09-30)



Kazuhiro Ogura



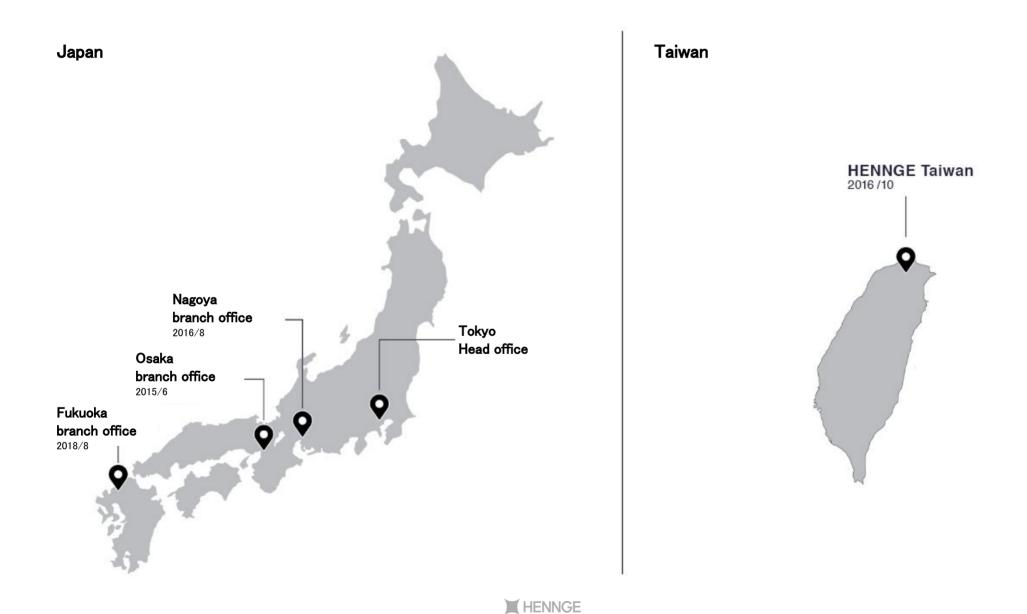
Yoshiki Nagatome



Kazuaki Miyamoto



Locations



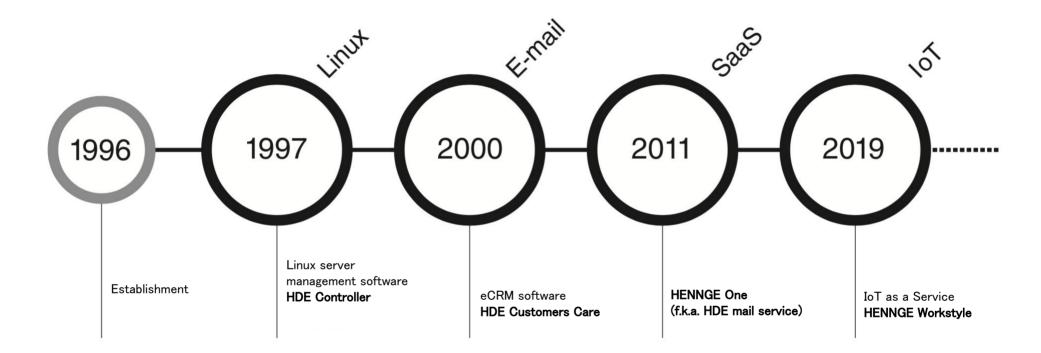
VISION

We want to deliver the power of technology to as many people as we can.

Liberation of Technology テクノロジーの解放

History

Our business domain is ever-changing, but our will remains steadfast.



SaaS (Software as a Service): a model for the distribution of software where customers access software over the Internet.



HENNGE One

Identity as a Service (IDaaS)

Provides centralized authentication to various SaaS-es, with Single-Sign-On (SSO) technology.

ID Federation **Access Control** Various cloud services Customizable policy Administrator HENNGE ONE Office 365 User Management Policy Management Access log **G** Suite #HDE Remote: Home salesforce Device certificate HENNGE ONE box Remote: Cafe and more... HENNGE Secure Browser

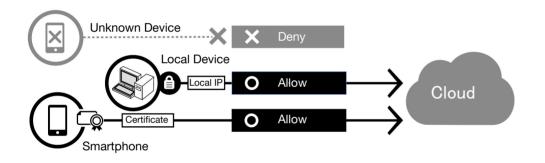
IDaaS (Identity as a Service): Identity and access management services which are offered through the cloud or on a subscription basis through SaaS.



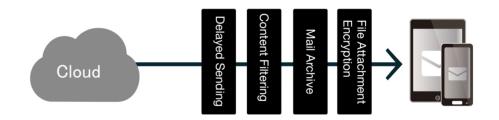
HENNGE One

Also provides useful features that help companies to move their workload onto the cloud.

1. HENNGE Access Control



3. HENNGE Email DLP



2. HENNGE Secure Browser



- 4. HENNGE Email Archive
- 5. HENNGE Secure Transfer

Email DLP (Email Data Loss Prevention / Email Data Leak Protection): a feature that prevents certain information from leaving the organization via email.



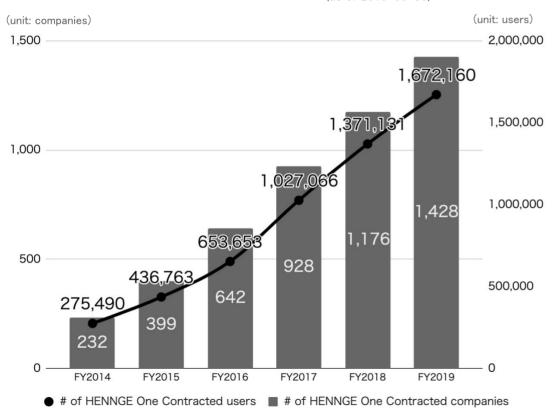
HENNGE One

of our customers

1,428 companies

1.672 Million users

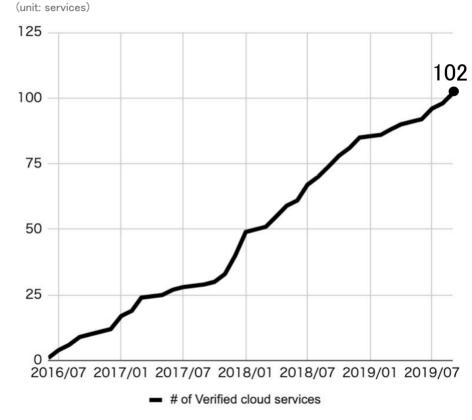
(as of 2019-09-30)



of verified cloud services

102 services

(as of 2019-09-30)

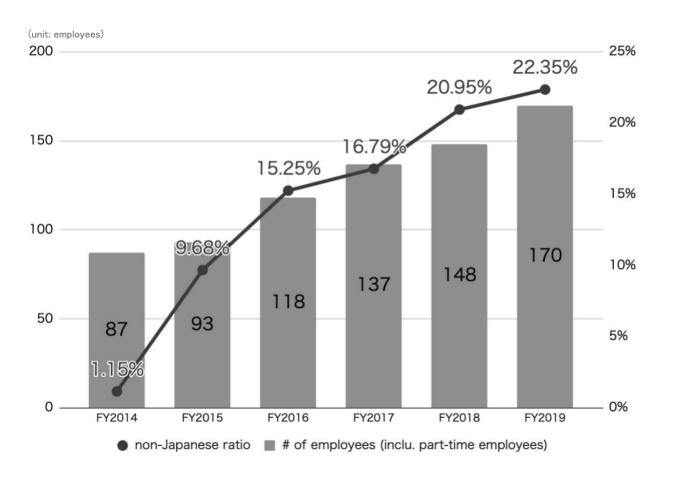




Appendix

Diversity within our organization

We are putting effort into our Global Internship Program. We promote diversity to make our company more resilient to changes.



Application (Accum.)

140 countries & regions (approx.)

11,663 people

Joined as an Intern (Accum.)

24 countries & regions

89 people

(Accumulated since 2012, as of 2019-09-30)

Disclaimer

This document has been prepared by HENNGE K.K. (the "Company") solely for information purpose. This document does not constitute or form part of and should not be construed as, an offer to sell or issue or the solicitation of an offer to buy or acquire securities of the Company in Japan, the United States or any other jurisdictions. It is prohibited to offer or distribute securities issued by the Company without due registration, or exemption of registration, required under applicable laws in Japan, the United States, or any other jurisdictions. The information contained herein is based on current economic, regulatory, market trends and other conditions. The Company makes no representation or guarantee with respect to the credibility, accuracy or completeness of the information herein. The information contained herein may change without prior notice. You may not publish or use this document and the contents thereof for any other purpose without a prior written consent of the Company. Furthermore, the information on future business results is forward-looking statements. Forward-looking statements include but not limited to expressions such as "believe", "expect", "plan", "strategic", "expect", "anticipate", "predict" and "possibility", as well as other similar expressions to explain future business activities, achievements, events and future conditions. Forward-looking statements are predictions about the future that reflect management's judgment based on currently available information. As such, these forward-looking statements are subject to various risks and uncertainties that could cause actual results to differ materially from those expressed in or suggested by the forward-looking statements.

Therefore, you may not rely entirely on forward-looking statements. The Company does not assume any obligation to change or correct any forward-looking statements in light of new information, future events or other findings.

This document and its contents are confidential and are being provided to you solely for your information and may not be retransmitted. This presentation is being furnished to you solely for your information and may not be reproduced or redistributed to any other person. In giving this presentation, the Company does not undertake any obligation to provide the recipient with access to any additional information or to update this presentation or any additional information or to correct any inaccuracies in any such information which may become apparent.

Information on companies other than the Company and information provided from third parties are based on public information or sources. The Company has not independently verified the accuracy and appropriateness of such data and indicators used herein, nor assume any responsibility for the accuracy and appropriateness of such data and indicators presented in this document.



